

Surge arrester

2-electrode arrester

Series/Type: A81-C90X Ordering code: B88069X13

Ordering code: B88069X1380S102

Version/Date: Issue 08 / 2011-12-20

© EPCOS AG 2015. Reproduction, publication and dissemination of this publication, enclosures hereto and the information contained therein without EPCOS' prior express consent is prohibited.

EPCOS AG is a TDK Group Company.



Surge arrester B88069X1380S102

2-electrode arrester A81-C90X

Features

- Standard size
- Very high current rating
- Fast response time
- Stable performance over life
- Very low capacitance
- High insulation resistance
- RoHS-compatible

Applications

- Tower mounted amplifier
- Consumer electronic
- Alarm systems

Electrical specifications

| DC spark-over voltage 1) 2) | | | 90 | V |
|---|--|------------|--|-----------|
| | | | ± 20 | % |
| Impulse spark-over vo | oltage | | | |
| at 100 V/µs - for 99 % of measured values | | | < 500 | V |
| | typical values of distribution | | < 450 | V |
| at 1 kV/µs - for 99 % of me | | | < 600 | V |
| | - typical values of distribution | | < 550 | V |
| Service life | | | | |
| 10 operations | 5 | 50 Hz, 1 s | 20 | A |
| 10 operations | S [5x (+) & 5x (-)] | 8/20 µs | 20 | kA |
| 1 operation | | 8/20 µs | 25 | kA |
| 1 operation | | 10/350 μs | 2.5 | kA |
| 300 operations | | 10/1000 μs | 100 | А |
| Insulation resistance at 50 V_{DC} | | | > 10 | $G\Omega$ |
| Capacitance at 1 MHz | 7 | | < 1.5 | pF |
| Arc voltage at 1 A | | | ~ 15 | V |
| Glow to arc transition current | | | ~ 0.6 | Α |
| Glow voltage | | | ~ 60 | V |
| Weight | | | ~ 1.5 | g |
| Operation and storage temperature | | | -40 +125 | °C |
| Climatic category (IEC 60068-1) | | | 40/ 125/ 21 | |
| Marking, blue negative | | | EPCOS 90 YY O 90 - Nominal voltage YY - Year of production O - Non radioactive | |

¹⁾ At delivery AQL 0.65 level II, DIN ISO 2859

Terms in accordance with ITU-T Rec. K.12, IEC 61663-2 and IEC 61643-311

PPD AB PD / PPD AB PM Issue 08 / 2011-12-20

²⁾ In ionized mode

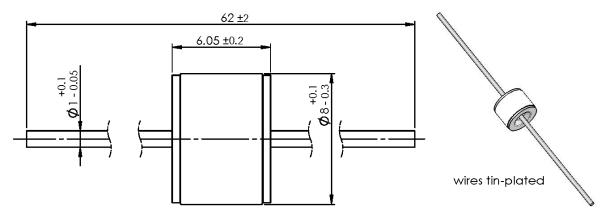


Surge arrester B88069X1380S102

2-electrode arrester

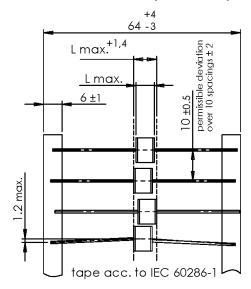
A81-C90X

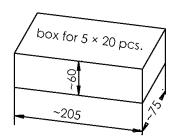
Dimensional drawing in mm



Ordering code and packing advice

B88069X...**\$102** = 100 pcs on 5 taped stripes





Cautions and warnings

- Surge arresters must not be operated directly in power supply networks.
- Surge arresters may become hot in case of longer periods of current stress (danger of burning).
- If the contacts of the surge arrester are defective, current stress can lead to the formation of sparks and loud noises.
- Surge arresters may be used only within their specified values. In case of overload, the head contacts may fail or the component may be destroyed.
- Damaged surge arresters must not be re-used.

PPD AB PD / PPD AB PM Issue 08 / 2011-12-20

Important notes

The following applies to all products named in this publication:

- 1. Some parts of this publication contain statements about the suitability of our products for certain areas of application. These statements are based on our knowledge of typical requirements that are often placed on our products in the areas of application concerned. We nevertheless expressly point out that such statements cannot be regarded as binding statements about the suitability of our products for a particular customer application. As a rule, EPCOS is either unfamiliar with individual customer applications or less familiar with them than the customers themselves. For these reasons, it is always ultimately incumbent on the customer to check and decide whether an EPCOS product with the properties described in the product specification is suitable for use in a particular customer application.
- 2. We also point out that in individual cases, a malfunction of electronic components or failure before the end of their usual service life cannot be completely ruled out in the current state of the art, even if they are operated as specified. In customer applications requiring a very high level of operational safety and especially in customer applications in which the malfunction or failure of an electronic component could endanger human life or health (e.g. in accident prevention or life-saving systems), it must therefore be ensured by means of suitable design of the customer application or other action taken by the customer (e.g. installation of protective circuitry or redundancy) that no injury or damage is sustained by third parties in the event of malfunction or failure of an electronic component.
- 3. The warnings, cautions and product-specific notes must be observed.
- 4. In order to satisfy certain technical requirements, some of the products described in this publication may contain substances subject to restrictions in certain jurisdictions (e.g. because they are classed as hazardous). Useful information on this will be found in our Material Data Sheets on the Internet (www.epcos.com/material). Should you have any more detailed questions, please contact our sales offices.
- 5. We constantly strive to improve our products. Consequently, the products described in this publication may change from time to time. The same is true of the corresponding product specifications. Please check therefore to what extent product descriptions and specifications contained in this publication are still applicable before or when you place an order. We also reserve the right to discontinue production and delivery of products. Consequently, we cannot guarantee that all products named in this publication will always be available. The aforementioned does not apply in the case of individual agreements deviating from the foregoing for customer-specific products.
- 6. Unless otherwise agreed in individual contracts, all orders are subject to the current version of the "General Terms of Delivery for Products and Services in the Electrical Industry" published by the German Electrical and Electronics Industry Association (ZVEI).
- 7. The trade names EPCOS, BAOKE, Alu-X, CeraDiode, CSMP, CSSP, CTVS, DeltaCap, DigiSiMic, DSSP, FormFit, MiniBlue, MiniCell, MKD, MKK, MLSC, MotorCap, PCC, PhaseCap, PhaseCube, PhaseMod, PhiCap, SIFERRIT, SIFI, SIKOREL, SilverCap, SIMDAD, SiMic, SIMID, SineFormer, SIOV, SIP5D, SIP5K, ThermoFuse, WindCap are **trademarks registered or pending** in Europe and in other countries. Further information will be found on the Internet at www.epcos.com/trademarks.

Mouser Electronics

Authorized Distributor

Click to View Pricing, Inventory, Delivery & Lifecycle Information:

EPCOS / TDK:

A81-C90X B88069X1360C103